## Q4 Mental Health Performance Dashboard - CYF

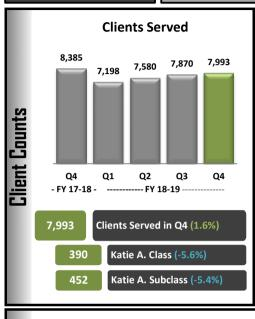





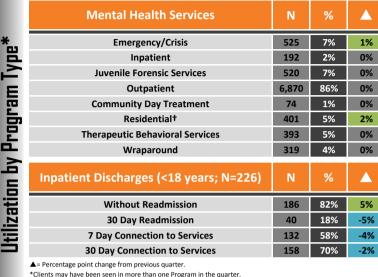
FY 2018-19

## County of San Diego Behavioral Health Services

## Children, Youth & Families

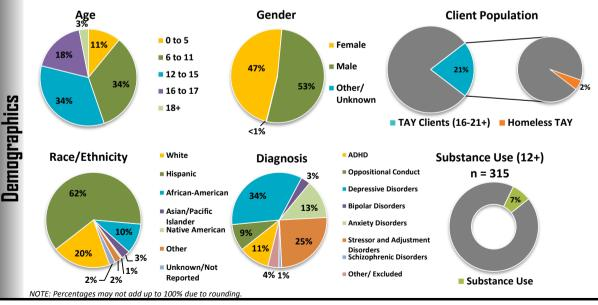


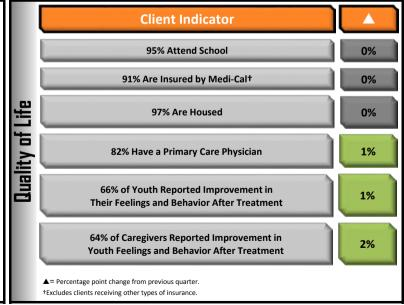




\*Clients may have been seen in more than one Program in the quarter.

†Includes Group Homes, Community Treatment Facilities (CTF), and Psychiatric Health Facilities (PHF)





BHS Performance Dashboard Report | Source: HSRC & CASRC CYFBHS Data Sources: 1) CCBH 07/2019 2) mHOMS: CANS and PSC 07/2019 3) SDBHS: Q4 FY 2018-19 Access Time Analysis - CYF Data Source (ages 0-17): OPTUM: Q4 FY 2018-19 Client Services After Psychiatric Hospital Discharge Report

Report Date: 08/28/2019