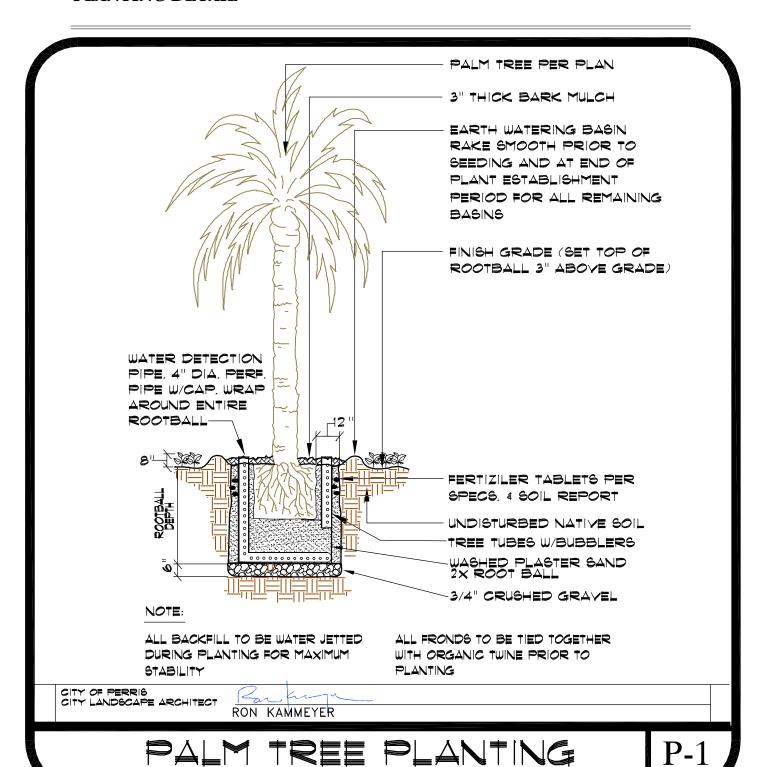



DEVELOPMENT SERVICES DEPARTMENT PLANNING DIVISION

135 NORTH "D" STREET, PERRIS, CA. 92570-2200 TEL: (951) 943-5003 FAX(951) 943-8379

PLANTING DETAIL



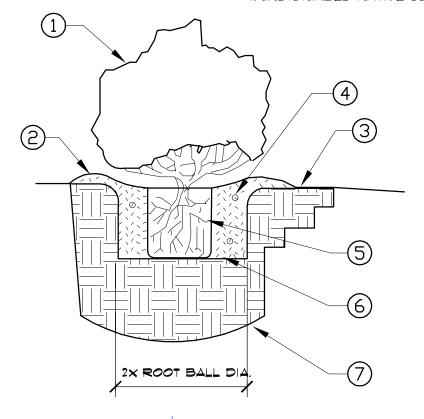


DEVELOPMENT SERVICES DEPARTMENT PLANNING DIVISION

135 NORTH "D" STREET, PERRIS, CA. 92570-2200 TEL: (951) 943-5003 FAX(951) 943-8379

PLANTING DETAIL

- 1. SHRUB OR VINE PER PLAN
- 2. EARTH WATERING BASIN (RAKE SMOOTH AT END OF PLANT ESTABLISHMENT PERIOD)
- 3. FINISH GRADE 3" MULCH TYP.
- 4. 7 GRAM PLANT TABLETS 1 GAL=2, 5 GAL=4, 15 CAL=6
- 5. ROOTBALL (SET CROWN I" + ABOVE FINISH GRADE
- 6. COMPACTED BACKFILL MIX
- 7. UNDISTURBED NATIVE SOIL




2/08

CITY OF PERRIS CITY LANDSCAPE ARCHITECT

RON KAMMEYER

SHRUB PLANTING

P-2



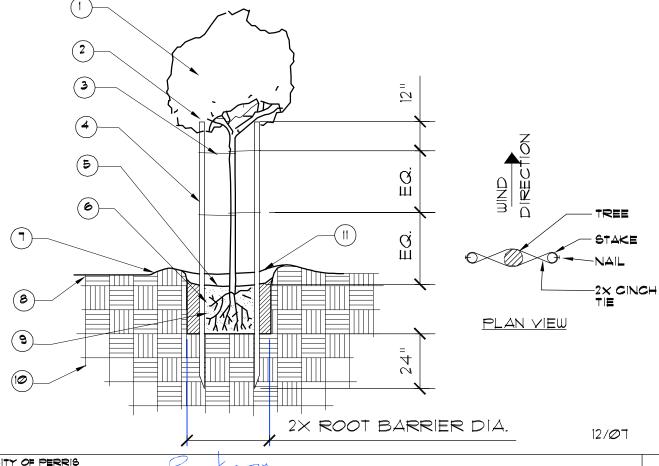
DEVELOPMENT SERVICES DEPARTMENT PLANNING DIVISION

135 NORTH "D" STREET, PERRIS, CA. 92570-2200 TEL: (951) 943-5003 FAX(951) 943-8379

PLANTING DETAIL

- 1. TREE PER PLAN
- 2. TRIM TOP OF STAKES BELOW LOWEST BRANCHES TO PREVENT DAMAGE
- 3. TIE BETWEEN STAKE AND TREE PLANTING SPECIFICATIONS
- 4. 2" DIA, \times 10" LODGE POLE STAKES (INSTALL WIDER THAN ROOT BALL)
- 5. 21 GRAM PLANT TABLETS 5 GAL.=3 15 GAL.=5 24" BOX=8


- 6. ROOTBALL (SET CROWN I"+ ABOVE FINISH GRADE)
- 7. EARTH WATERING BASIN (RAKE SMOOTH AT END OF PLANT ESTABLISHMENT PERIOD.
- 8. FINISH GRADE 3" MULCH ALL PLTRS. TYP.
- 9. COMPACTED BACKFILL MIX (PER SOIL REPORT)
- 10. UNDISTURBED NATIVE SOIL
- 11. 3" THICK LAYER OF WOOD MULCH



CITY OF PERRIS CITY LANDSCAPE ARCHITECT

RON KAMMEYER

TREE PLANTING

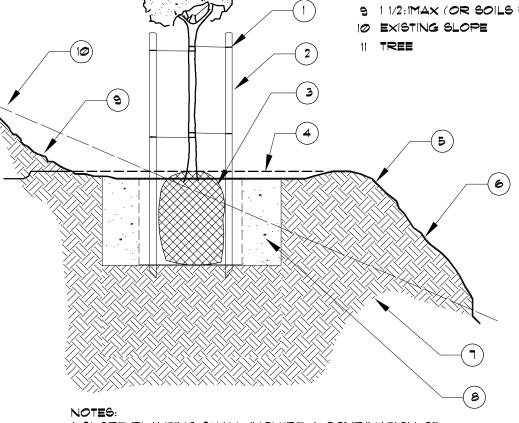


PLANNING DIVISION

135 NORTH "D" STREET, PERRIS, CA. 92570-2200 TEL: (951) 943-5003 FAX(951) 943-8379

PLANTING DETAIL

- RUBBER OR YINYL " CINCH TIE" OR APPROVED EQUAL, NAILED TO STAKE. NO HOSE AND WIRE.
- LODGEPOLE PINE TREE STAKE TREATED W/ COPPER NAPTHANATE. 2" DIA. x 8' LENGTH FOR 15 GAL. TREE AND BY 10' LENGTH FOR 24" BOX TREE.
- 3 PLANT ROOT BALL 1-1/2" ABOVE FINISHED GRADE, ALLOW ROOT BALL TO SETTLE TO FINISHED GRADE BY FLOODING ROOT ZONE.
- 4 MULCH
- 5 WATERING BASIN (COMPACT BASIN FOR SLOPE PLANTING)
- 6 1 1/2:1 MAX (OR SOILS REPORT)
- SUB GRADE
- PREPARED SOIL MIX (SIZE TO BE 2x ROOT
- 9 1 1/2:1MAX (OR SOILS REPORT)




1. SLOPE PLANTING SHALL INCLUDE A COMBINATION OF TREES, SHRUBS, SUB SHRUBS, AND GROUND COVERS.

12/07

CITY OF PERRIS CITY LANDSCAPE ARCHITECT

RON KAMMEYER

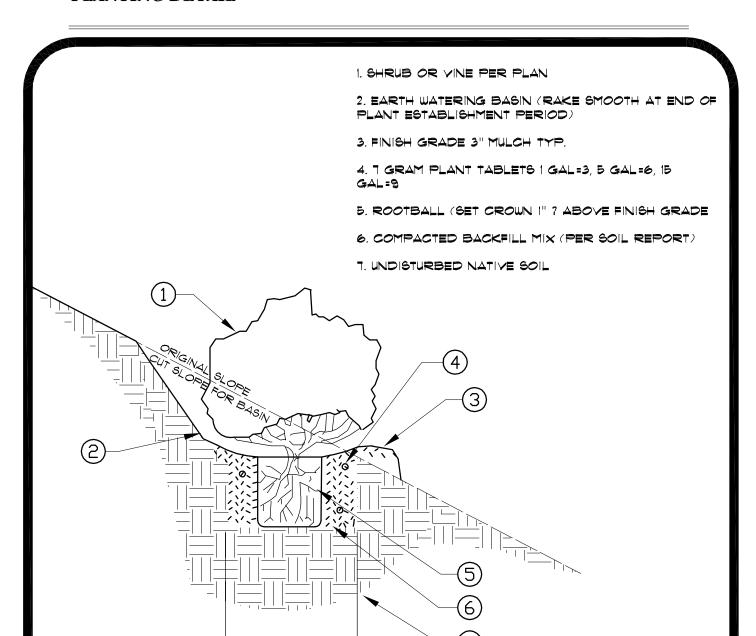
TREE SLOPE PLANTING



DEVELOPMENT SERVICES DEPARTMENT PLANNING DIVISION

135 NORTH "D" STREET, PERRIS, CA. 92570-2200 TEL: (951) 943-5003 FAX(951) 943-8379

PLANTING DETAIL



CITY OF PERRIS CITY LANDSCAPE ARCHITECT


RON KAMMEYER

2× ROOT BALL DIA

SHRUB SLOPE PLANTING

P-5

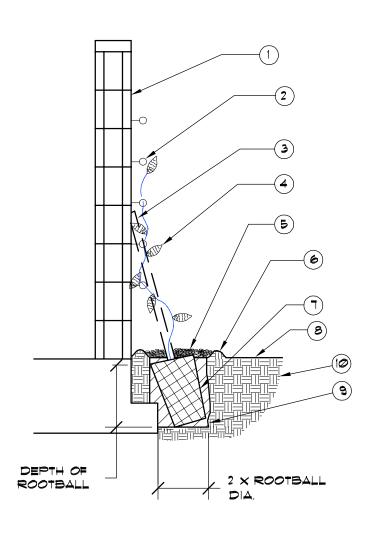
12/07



DEVELOPMENT SERVICES DEPARTMENT PLANNING DIVISION

135 NORTH "D" STREET, PERRIS, CA. 92570-2200 TEL: (951) 943-5003 FAX(951) 943-8379

PLANTING DETAIL



- 1 PERIMETER WALL
- 2 1" DIA. EYE SCREW (FASTEN W/ EPOXY RESIN)
- (3) REMOVE NURSERY STAKE
- (4) VINE
- (5) 3" THICK MULCH LAYER
- (6) WATERING BASIN
- (1) SHRUB ROOTBALL
- (8) FINISHED GRADE
- 9 BACKFILL MIX BASED ON RESULTS OF SOILS TEST TO BE PROVIDED BY CONTRACTOR.
- (10) Undisturbed existing soil

NOTE: TOP OF ROOTBALL IS TO BE PLACED AT 3/4" ABOVE FINISH GRADE.


2/08

CITY OF PERRIS CITY LANDSCAPE ARCHITECT

RON KAMMEYER

VINE PLANTING

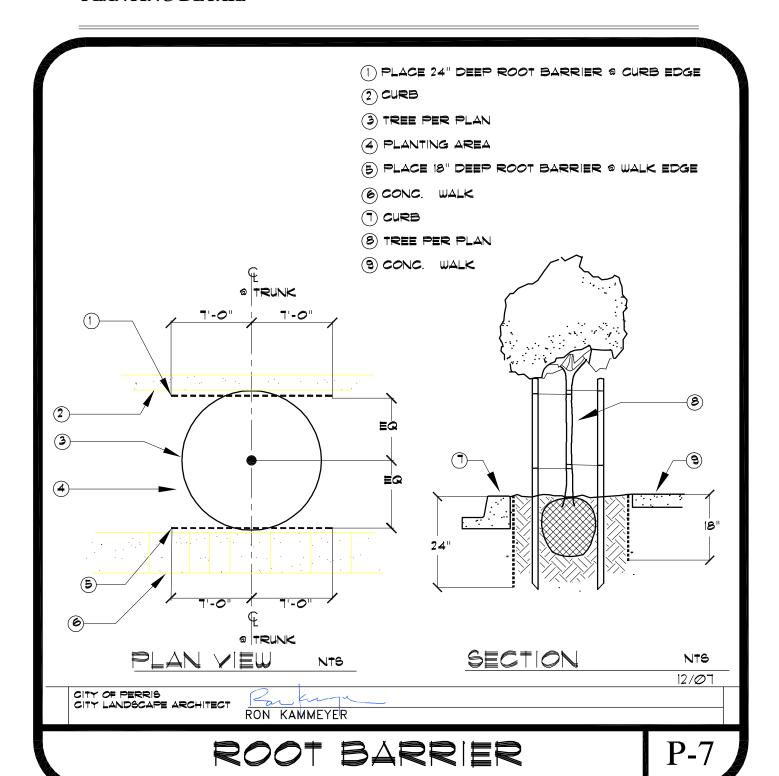
P-6




DEVELOPMENT SERVICES DEPARTMENT PLANNING DIVISION

135 NORTH "D" STREET, PERRIS, CA. 92570-2200 TEL: (951) 943-5003 FAX(951) 943-8379

PLANTING DETAIL

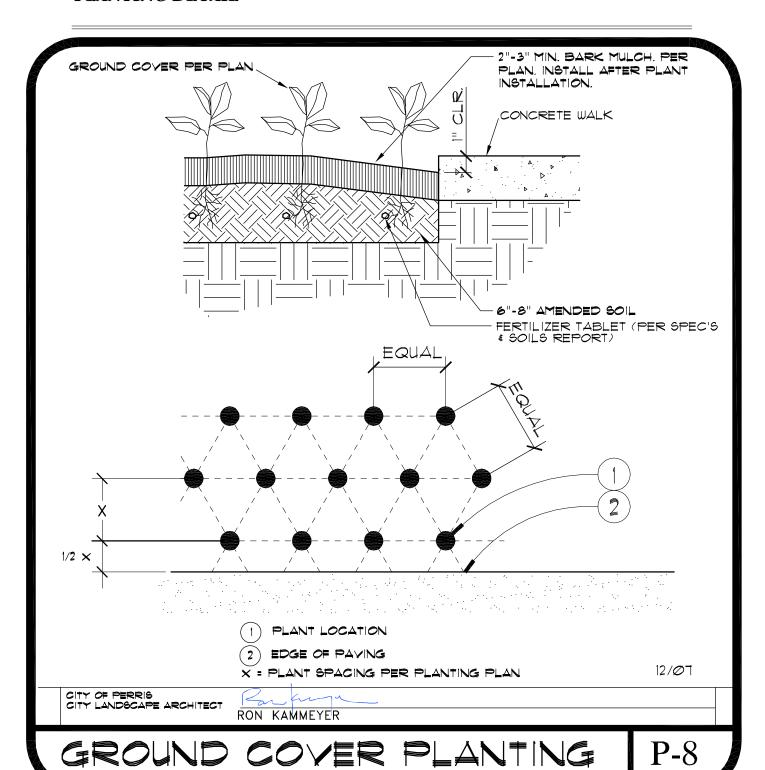





DEVELOPMENT SERVICES DEPARTMENT PLANNING DIVISION

135 NORTH "D" STREET, PERRIS, CA. 92570-2200 TEL: (951) 943-5003 FAX(951) 943-8379

PLANTING DETAIL

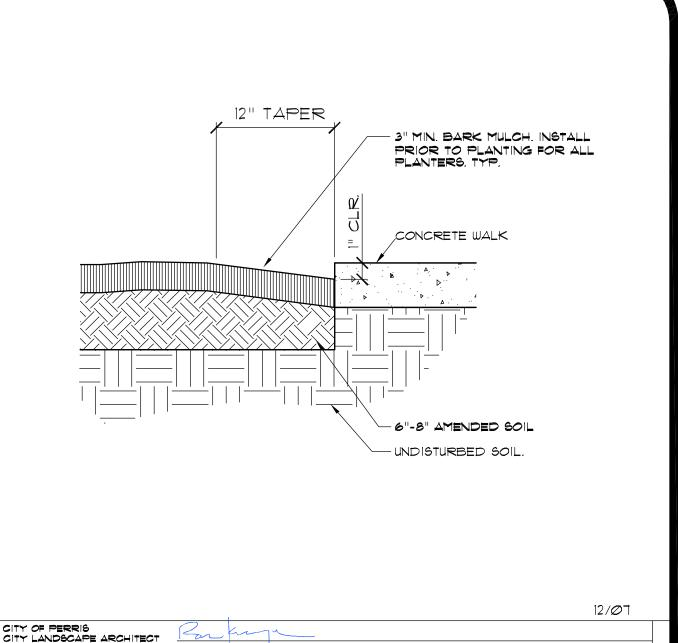




PLANNING DIVISION

135 NORTH "D" STREET, PERRIS, CA. 92570-2200 TEL: (951) 943-5003 FAX(951) 943-8379


PLANTING DETAIL



RON KAMMEYER

BARK MULCH

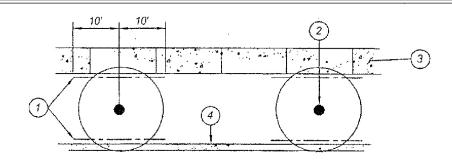
P-9



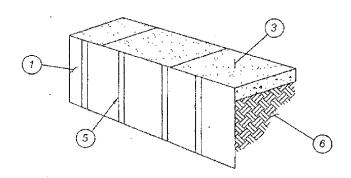
DEVELOPMENT SERVICES DEPARTMENT PLANNING DIVISION

135 NORTH "D" STREET, PERRIS, CA. 92570-2200 TEL: (951) 943-5003 FAX(951) 943-8379

PLANTING DETAIL



PLAN



ELEVATION

LEGEND:

- 24" DEEP LINEAR ROOT BARRIER. INSTALL IN TRENCH WITH VERTICAL RIBS FACING TOWARDS THE TREE. TOP OF BARRIER TO EXTEND TO TOP OF CURB OR WALK, OR 1" ABOVE TOP OF MULCH LAYER OR FINISH GRADE.
- 2. TREE TRUNK LOCATION.
- 3. CONCRETE SIDEWALK OR SLAB.
- 4. CONCRETE CURB OR SITE WALL.
- 5. VERTICAL RIBS.
- 6. COMPACTED SUBGRADE.

2/08

CITY OF PERRIS CITY LANDSCAPE ARCHITECT

RON KAMMEYER