Q4 Mental Health Performance Dashboard - ADA



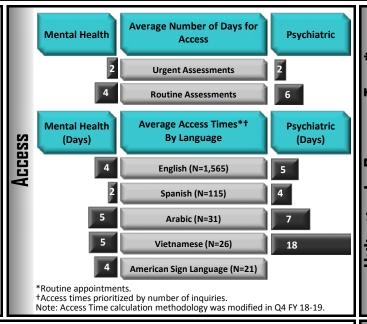


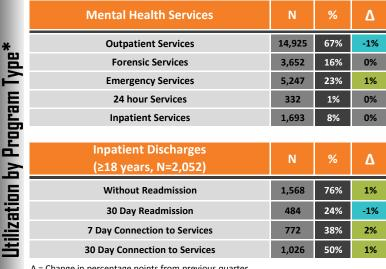
FY 2018-19

County of San Diego Behavioral Health Services

Adult and Older Adult



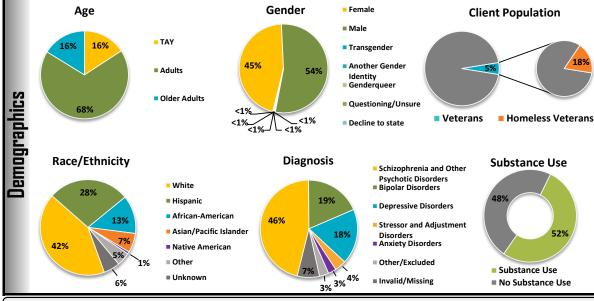


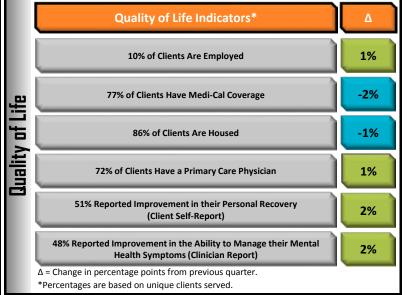


 Δ = Change in percentage points from previous quarter.

Note: Changes in percentage points may reflect differences due to rounding.

*Clients may have been seen in more than one program in the quarter.





BHS Performance Dashboard Report | Source: HSRC

AOABHS Data Sources: 1) CCBH 7/2019; 2) mHOMS: IMR and RMQ 8/2019; 3) SDBHS: Q4, FY 2018-19 Access Time Analysis - AOA Data Source (ages 18+): OPTUM: Q4, FY 2018-19 Client Services After Psychiatric Hospital Discharge Report

Report Date: 9/24/2019